

Population Increase 2016 to 2021:

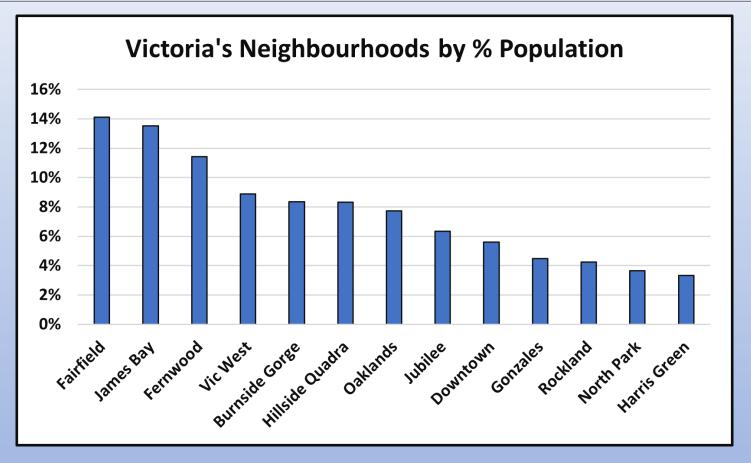
- James Bay = + 6.5% (now 12,771)
- City of Victoria = + 7.1% (now 91,867)

The James Bay population is 14% of total City of Victoria population

James Bay is one of the thirteen Victoria neighbourhoods



# James Bay has the 2<sup>nd</sup> highest population

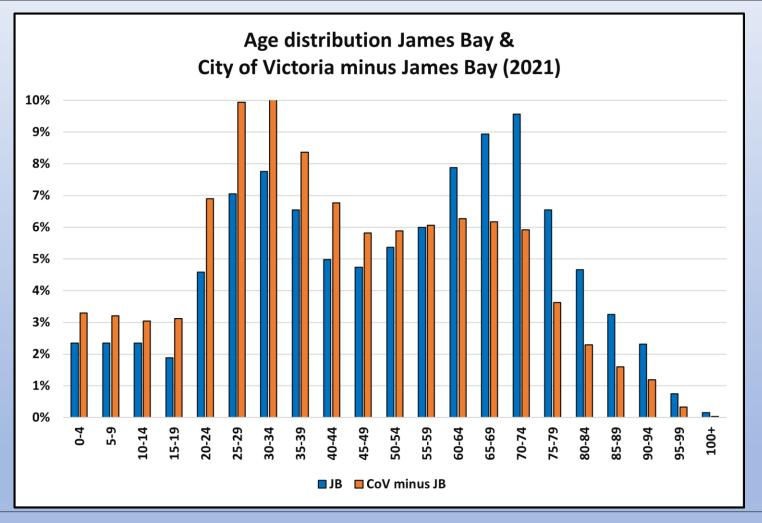


Source: areavibes.com (not based on latest census data)

#### $11^{th}$ May 2022



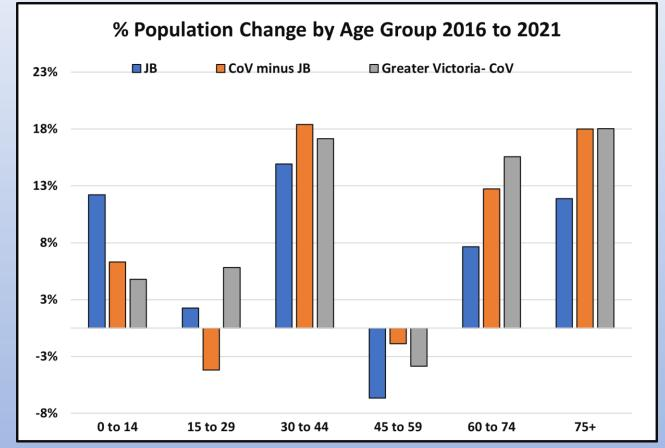
## 2021 StatsCanada Census – First look at Data



11<sup>th</sup> May 2022



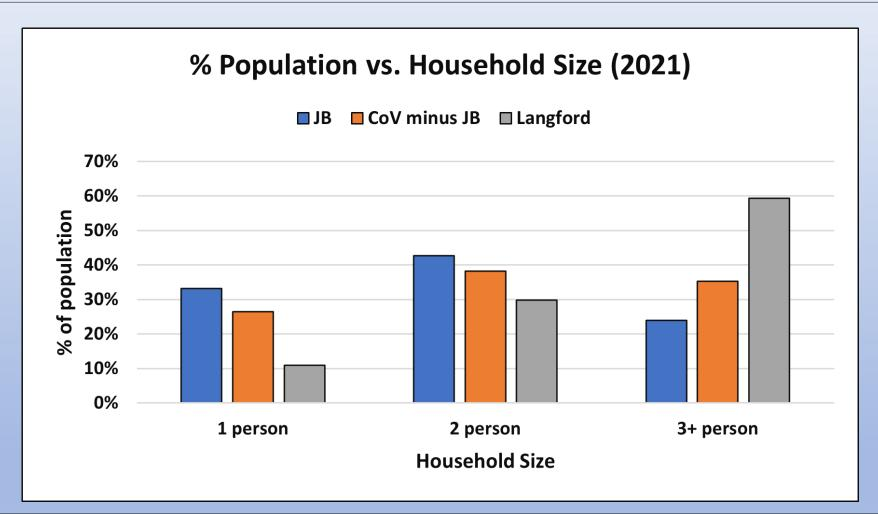
## 2021 StatsCanada Census – First look at Data



The decline in the 45-59 age group is nationwide. From 2016 to 2021 more people moved up into the 60-74 age group than those moving up from 30-44.

#### $11^{th}$ May 2022





11<sup>th</sup> May 2022